# Version 7.92 (December 19th, 2023)

The printable version is no longer supported and may have rendering errors. Please update your browser bookmarks and please use the default browser print function instead.

#### PREVIOUS VERSION | INDEX PAGE | NEXT VERSION

You can download IFs Version 7.92 VB6 version and 7.92 NET version.

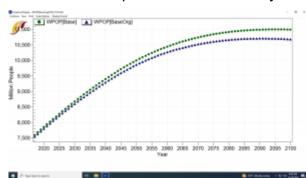
### **Interface Updates**

#### **Model Updates**

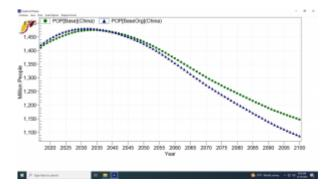
- Using ageofmarriagem, female or total, would bring changes in the rates of marriage (female) for both 15 to 19 and 20 to 24.
- Using marriedfemshrm, 15 to 19 or 20 to 24, would bring changes in the average age of marriage (female).
- Food Insecurity Index was added.
- Agriculture equilibration fixes.
- Mfpadd for CAR was added
- Tariff Revenue to SAM fix included.
- Remittances to savings fix included.

## **Data Updates**

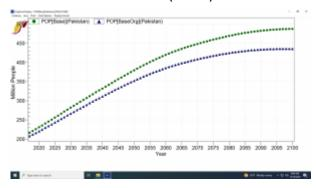
- 71 Tables inserted & updated
  - All tables are from the latest UNPD WPP release.
  - Global Population increased by 300M by the end of the century



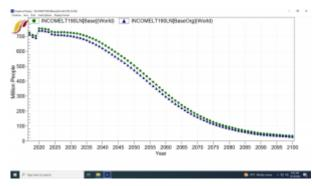
China is the country with the biggest increase (60 M):



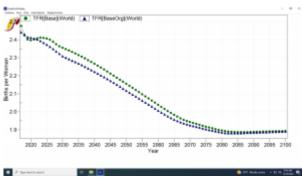
■ Pakistan is second (50 M):



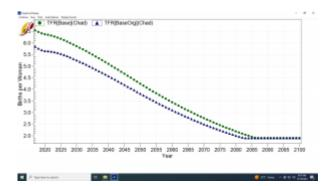
■ These changes didn't affect Extreme Poverty much at the Global Level, the biggest difference is 30M in 2045:



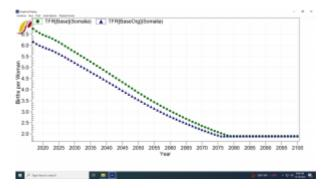
• Global TFR is now showing a little bit of a slower decline than before:



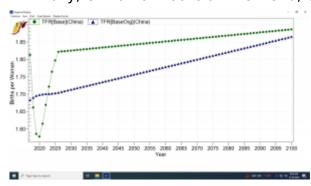
Biggest increase was for Chad:



Second was Somalia:



• Finally, China now looks a little weird, but it follows the data pattern:



#### Retrieved from

"https://pardeewiki.du.edu//index.php?title=Version\_7.92\_(December\_19th,\_2023)&oldid=11447"

This page was last edited on 24 April 2024, at 23:16.